

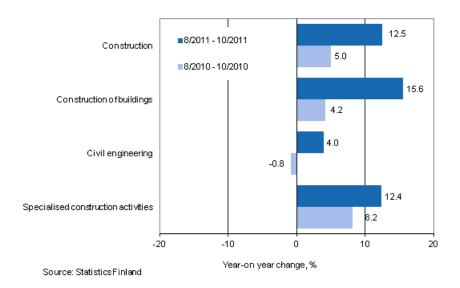
## Index of turnover of construction

2011, October

# Turnover of construction enterprises grew by good 12 per cent in the August to October period

The turnover of construction enterprises grew by 12.5 per cent in the August to October period when compared with the corresponding three-month period of the year before. In the latest examination period, the turnover of building construction went up by 15.6 per cent and that of specialised construction by 12.4 per cent. The turnover of civil engineering grew by 4.0 per cent.

### Year-on-year change in turnover in the 8/2011–10/2011 and 8/2010–10/2010 time periods, % (TOL 2008)



The **sales volume** of construction enterprises grew by 7.4 per cent year-on-year in the August to October period. In the corresponding period, the sales volume of building construction enterprises increased by 10.2 per cent. Specialised construction went up by 7.1 per cent. The sales volume of civil engineering in turn fell by 2.9 per cent in the August to October period.

The volume index of enterprises' turnover index series.	sales is calculated by removing the effect of price	changes from the

#### Contents

Tables	
Appendix tables	
Appendix table 1. Year-on-year change in turnover by industry, % (TOL 2008)	4
Figures	
Appendix figures	
Appendix figure 1. Turnover of construction (TOL 2008)	5

## Appendix tables

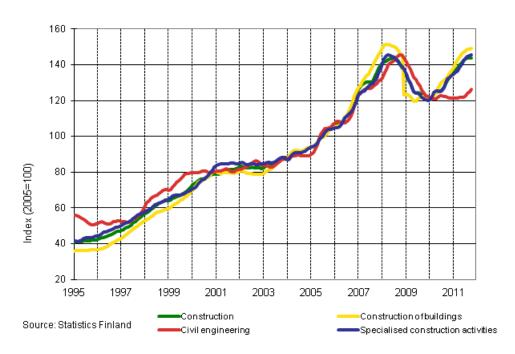
#### Appendix table 1. Year-on-year change in turnover by industry, % (TOL 2008)

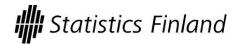
	Year-on-yea	r change by	three-month	Cumulative year-on-year change, %1)	Year-on-year change in the latest month, %1)	
	11/10-01/11	02-04/2011	05-07/2011	08-10/2011	01-10/2011	10/2011
F Construction	13,4	11,8	8,8	12,5	11,6	10,6
41 Construction of buildings	17,2	17,4	12,2	15,6	15,6	13,6
42 Civil engineering	1,1	2,6	1,5	4,0	2,4	8,5
43 Specialised construction activities	13,9	8,7	7,6	12,4	10,5	8,7

<sup>1)</sup> Year-on-year change compares the value for an examined time period to the value for the corresponding time period twelve months back.

## Appendix figures

#### Appendix figure 1. Turnover of construction (TOL 2008)





Suomen virallinen tilasto Finlands officiella statistik Official Statistics of Finland Construction 2012

#### Inquiries

Mira Kuussaari (09) 1734 3538 Heli Suonio (09) 1734 2481 Director in charge:

Hannele Orjala rakennus.suhdanne@stat.fi

www.stat.fi

Source: Index of turnover of construction 2011, October, Statistics Finland