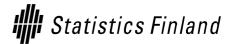
Statistical News



Not to be released before 29 October 2004

(8.00 am Finnish time)

2004:236

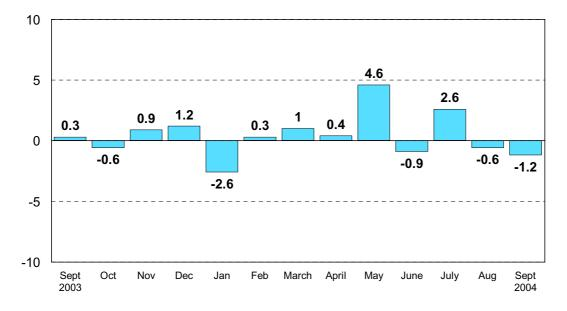
Inquiries: Mr Kari Rautio +358 9 1734 2479, volyymi.indeksi@stat.fi

Director in charge: Mr Ilkka Hyppönen

Industrial output fell by 1.2 per cent in September from August

According to Statistics Finland, seasonally adjusted industrial output was 1.2 per cent lower in September 2004 than in August. The original output volume grew by nearly 6 per cent from September 2003. In January to September, the original output volume increased by 4 per cent compared with the corresponding period of last year.

Seasonally adjusted change in industrial output from previous month, %

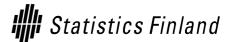


Industrial output grew by 5.2 per cent in September from last year's September

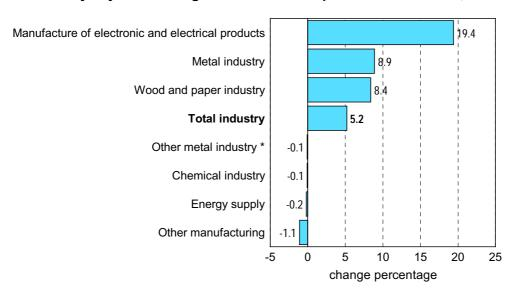
In September 2004, seasonally adjusted industrial output grew by 5.2 per cent from September 2003. Output increased most, by good 19 per cent, in the manufacture of electronic and electrical equipment. The fast rate of the electronics industry pushed the whole metal industry to a growth of nearly 9 per cent. In the wood and paper industry, output went up by 8.4 per cent.

Public Relations, FIN-00022 Statistics Finland Tel.: +358 9 1734 2531 Fax: +358 9 1734 2354 E-mail: viestinta@stat.fi www.stat.fi

Statistical News

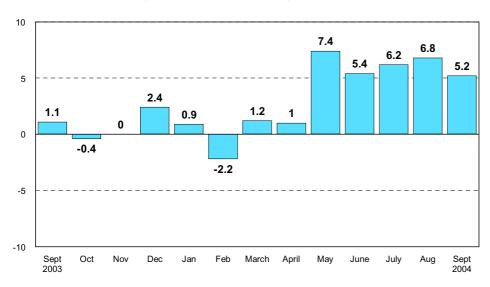


Seasonally adjusted change in industrial output 09/2003-09/2004, %



^{*}Metal industry excl. manufacture of electronic and electrical products

Seasonally adjusted change in industrial output from corresponding month of previous year, %



Capacity utilisation rate in manufacturing was 86 per cent in September 2004, which is half a percentage point higher than in September 2003. In the pulp and paper industry capacity utilisation rate was good 93 per cent, in the metal industry 87 per cent. Capacity utilisation rate in the chemical industry was 81 per cent and in other manufacturing 81 per cent.

Revised data for September will be published on 30 November 2004 at 8 am in connection with the industrial output data for October. Because of the method used, seasonally adjusted figures for previous months may change even if the original figures do not become revised. Seasonally adjusted figures are also adjusted for working days.

Source: Volume Index of Industrial Output 2004, September. Statistics Finland StatFin statistical service at: statfin.stat.fi