Statistics Finland

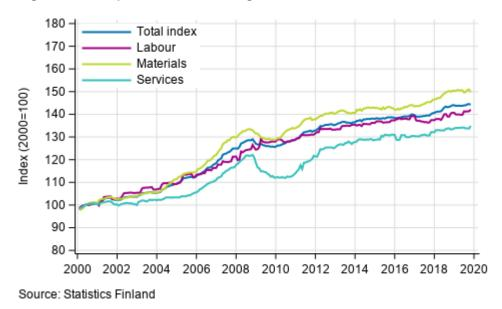
Suomen virallinen tilasto Finlands officiella statistik Official Statistics of Finland

# Building cost index

2019, October

# Building costs rose by 0.5 per cent in October year-on-year

According to Statistics Finland, building costs rose by 0.5 per cent in October 2019 from one year back. The prices of labour inputs and services both rose by 1.2 per cent compared to October 2018. Simultaneously, prices of materials fell by 0.2 per cent.



#### Long term development of the Building Cost Index

From September to October, the total index of building costs declined by 0.1 per cent. The prices of materials fell by 0.8 per cent. The prices of materials, in turn, went up by 0.6 per cent and those of services by 0.9 per cent from the month before.

Professional construction of new buildings		Weights	Index	Monthly change, %	Annual change, %
Total index		1000	104.3	-0.1	0.5
By type of cost	Labour inputs	400	104.0	0.6	1.2
	Materials	510	104.8	-0.8	-0.2
	Services	90	103.2	0.9	1.2
By purpose of use	Residential building	440	104.6	-0.2	0.4
	Other building construction	560	104.1	-0.1	0.6

# Contents

### Tables

### Appendix tables

Appendix table 1. Input indices 2015=100, October 2019	4
Appendix table 2. Residential building 2015=100, October 2019	5

### Figures

### Appendix figures

Appendix figure 1. Input indices 2015=100, largest annual changes, per cent	6
Appendix figure 2. Index clause sub-indices P 2000=100	6

# Appendix tables

#### Appendix table 1. Input indices 2015=100, October 2019

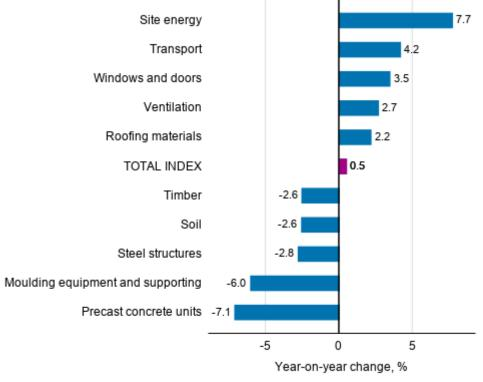
Input heading	Weights	Index	Monthly change, %	Annual change, %
0 TOTAL INDEX	1000.0	104.3	-0.1	0.5
01 LABOUR	399.8	104.0	0.6	1.2
02 MATERIALS	510.0	104.8	-0.8	-0.2
02.1 AREA	41.9	97.9	0.4	-1.9
02.1.1 Soil	28.9	101.8	0.5	-2.6
02.1.2 Construction site surface structures	13.0	89.2	0.1	-0.2
02.2 HOUSE	242.1	104.9	-2.0	-1.3
02.2.1 Concrete, bricks and blocks	37.8	102.3	-0.6	0.6
02.2.2 Precast concrete units	54.4	108.8	-4.4	-7.1
02.2.3 Steel structures	17.3	109.2	-1.3	-2.8
02.2.4 Timber	36.0	107.3	-1.9	-2.6
02.2.5 Heat insulation	22.4	99.0	-0.3	0.8
02.2.6 Windows and doors	59.8	102.3	-1.9	3.5
02.2.7 Roofing materials	14.4	106.4	-0.3	2.2
02.3 FACILITIES	93.3	107.3	0.5	1.4
02.3.1 Interior structures	15.9	104.2	-0.3	0.3
02.3.2 Surface materials	41.2	106.7	0.1	1.9
02.3.3 Fixtures, taps and household appliances	36.2	109.4	1.4	1.3
02.4 TECHNICAL SYSTEMS	132.7	105.0	0.1	1.3
02.4.1 Heat, water and sewer	21.4	109.4	1.4	1.3
02.4.2 Ventilation	28.0	104.6	-0.3	2.7
02.4.3 Electricity, control, lighting and lift	83.3	105.7	0.1	1.0
03 SERVICES	90.2	103.2	0.9	1.2
03.1 SITE AND FIXTURE SERVICES	76.7	103.1	1.0	1.5
03.1.1 Transport	27.1	107.0	-0.2	4.2
03.1.2 Mechanical work and hoisters	9.0	97.3	0.9	-1.6
03.1.3 Site facilities, scaffolding and weather protection	21.0	96.7	2.4	-2.2
03.1.4 Moulding equipment and supporting	1.5	96.5	-1.2	-6.0
03.1.5 Waste charges	10.8	111.1	0.0	1.2
03.1.6 Site energy	7.2	103.5	4.6	7.7
03.2 OTHER SERVICES	13.5	103.8	0.0	-0.3
03.2.1 Insurance	4.5	103.2	0.0	1.2
03.2.2 Connection charges	9.0	104.1	0.0	-0.9

Appendix table 2.	Residential	building	2015=100	October 2019
Appendix table 2.	Residential	bunung	2013-100,	

	Weights	Index	Monthly change, %	Annual change, %
0 Total index of residential building	1000	105.5	-0.1	0.9
01 New building of residential buildings	400	104.5	-0.2	0.4
01.1 Detached house	150	104.1	0.1	1.1
01.2 Block of flats	250	104.8	-0.3	0.0
02 Renovation building of residential buildings	600	106.1	-0.1	1.3
02.1 Dwelling repairs of residential buildings	240	107.2	0.3	1.2
02.2 Building repairs of residential buildings	360	105.3	-0.3	1.3
02.2.1 Building repairs of detached houses	180	106.2	-0.6	1.2
02.2.2 Building repairs of blocks of flats	180	104.4	-0.1	1.5

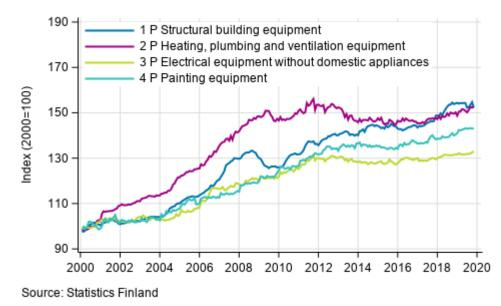
## Appendix figures

# Appendix figure 1. Input indices 2015=100, largest annual changes, per cent



Source: Statistics Finland

#### Appendix figure 2. Index clause sub-indices P 2000=100





Suomen virallinen tilasto Finlands officiella statistik Official Statistics of Finland

Prices and Costs 2019

#### Inquiries

Liina Arhosalo029 551 3612Merja Järvinen029 551 2458Director in charge:Mari Ylä-Jarkko

info@stat.fi www.stat.fi Source: Building cost index, Statistics Finland

Communication and Information Services, Statistics Finland tel. +358 29 551 2220 www.stat.fi

Publication orders, Edita Publishing Oy tel. +358 20 450 05 www.editapublishing.fi ISSN 1796-0479 = Official Statistics of Finland ISSN 1799-5841 (pdf)