

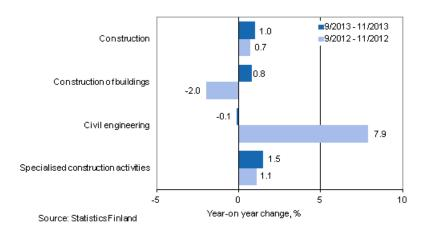
### Index of turnover of construction

2013, November

### Turnover of construction enterprises grew by one per cent year-on-year in September to November

The turnover of construction enterprises increased by 1.0 per cent in September to November 2013 from the year before. The turnover of specialised construction activities increased by 1.5 per cent and that of civil engineering by 0.8 per cent. The turnover of civil engineering fell by 0.1 per cent.

## Three months' year-on-year change in turnover of construction (TOL 2008)



The **sales volume** of construction enterprises was 0.3 per cent up year-on-year in September to November 2013. The sales volume of specialised construction activities grew by 0.7 per cent. In building construction, the sales volume contracted by 0.1 per cent and in civil engineering by 0.4 per cent.

The volume index of enterprises' sales is calculated by removing the effect of price changes from the turnover index series.

### Contents

Tables	
Appendix tables	
Appendix table 1. Year-on-year change in turnover by industry, % (TOL 2008)	3
Figures	
Appendix figures	
Appendix figure 1. Trends in turnover of construction by industry (TOL 2008)	4
Revisions in these statistics	5

### Appendix tables

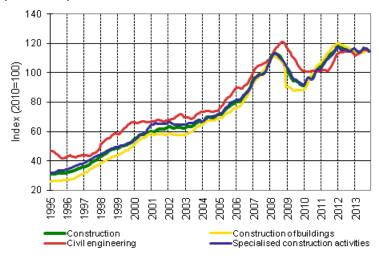
#### Appendix table 1. Year-on-year change in turnover by industry, % (TOL 2008)

	Year-on-year change by three-month period, % <sup>1)</sup>			Cumulative year-on-year change, %1)	Year-on-year change in the latest month, %1)	
	12/12-02/13	03-05/2013	06-08/2013	09-11/2013	01-11/2013	11/2013
F Construction	-4,7	-3,8	-1,4	1,0	-1,7	-3,0
41 Construction of buildings	-5,9	-6,6	-4,5	0,8	-3,6	-3,3
42 Civil engineering	-9,8	-0,9	1,8	-0,1	-0,9	-0,5
43 Specialised construction activities	-2,2	-1,8	0,4	1,5	-0,2	-3,6

<sup>1)</sup> Year-on-year change compares the value for an examined time period to the value for the corresponding time period twelve months back.

# Appendix figures

# Appendix figure 1. Trends in turnover of construction by industry (TOL 2008)



#### Revisions in these statistics

The data of the statistics have become revised according to the table below. For more information about data revisions, see Section 3 of the quality description (only in Finnish).

#### Revision of annual changes in turnover in main industries

Industry / Reference period <sup>1)</sup>		Year-on-yea	r change,%	Revision, percentage point
			Latest release (2014-02-12)	
F	06/2013	-4,3	-5,0	-0,7
Construction	07/2013	7,7	6,3	-1,4
	08/2013	-3,2	-4,5	-1,3
	09/2013	5,8	4,7	-1,1
	10/2013	1,8	1,4	-0,4
41	06/2013	-5,3	-6,8	-1,5
of buildings 08	07/2013	4,8	3,1	-1,7
	08/2013	-7,4	-8,8	-1,4
	09/2013	4,8	2,8	-2,0
	10/2013	3,6	3,0	-0,6
42 Civil engineering	06/2013	-4,7	-4,1	0,6
	07/2013	11,6	11,5	-0,1
	08/2013	-0,5	-1,0	-0,5
	09/2013	4,9	4,0	-0,9
	10/2013	-3,3	-3,5	-0,2
43	06/2013	-3,2	-3,6	-0,4
Specialised construction activities	07/2013	8,9	7,3	-1,6
	08/2013	-0,3	-1,8	-1,5
	09/2013	7,0	6,7	-0,3
	10/2013	2,1	1,8	-0,3

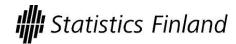
<sup>1)</sup> The 1st release refers to the time when data for the reference period were released for the first time. The revision describes the difference of annual change percentages between the first and latest release.

#### Revisions to data on long-term annual changes in main industries

Industry	Year	mean value <sup>1)</sup>	mean absolute value <sup>2)</sup>
F Construction	2010	-1,7	1,7
	2011	-1,5	1,5
	2012	-1,3	1,3
41 Construction of buildings	2010	-1,6	1,6
	2011	-1,9	1,9
	2012	-1,0	1,5
42 Civil engineering	2010	-0,4	1,0
	2011	0,3	2,3
	2012	-0,7	1,2
43 Specialised construction activities	2010	-2,3	2,3
	2011	-1,7	1,7
	2012	-1,8	1,8

<sup>1)</sup> Average for data revised between the first and seventh release in the statistical reference year.

<sup>2)</sup> Average for absolute values of differences between the first and seventh release.



Suomen virallinen tilasto Finlands officiella statistik Official Statistics of Finland Construction 2014

#### Inquiries

Ulla Virtanen 09 1734 3347 Heli Suonio 09 1734 2481

Director in charge: Hannele Orjala rakennus.suhdanne@stat.fi

www.stat.fi

Source: Index of turnover of construction 2013, November, Statistics Finland