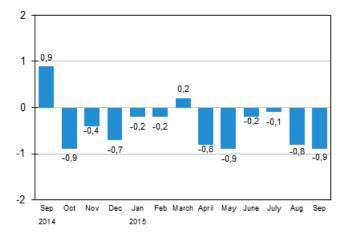


# Turnover estimate of large enterprises

2015, September

### Turnover of large enterprises contracted in September

According to Statistics Finland's preliminary data, the turnover of large enterprises contracted in September 2015. Seasonally adjusted turnover decreased in September by 0.9 per cent from August. In August, the seasonally adjusted turnover of large enterprises was 0.8 per cent and in July 0.1 per cent lower than in the preceding month.

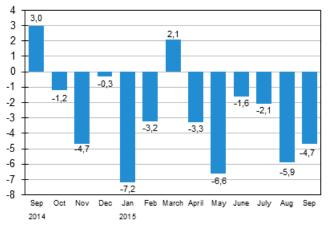


Seasonally adjusted change in the turnover of large enterprises from the previous month, %

Source: Statistics Finland

The turnover of large enterprises not adjusted for seasonal variation fell by 4.7 per cent in September 2015 compared with September 2014. In January to September, turnover of large enterprises declined by 3.6 per cent from the corresponding period last year.

## Annual change in the turnover of large enterprises, %



Source: Statistics Finland

The turnover estimate of large enterprises is based on a sample formed of 2,000 enterprises with the most significant turnover in manufacturing, construction, trade and other service industries. Excluded from the statistics are enterprises engaged in primary production, and bank and insurance activities.

The enterprises described in the statistics make up nearly 70 per cent of the turnover of all enterprises operating in Finland, represent more than one-half of the investments made and employ good 40 per cent of the personnel of all enterprises.

The data can be used for short-term monitoring of development in business activities and the market. Because the economic development of smaller enterprises may differ from large enterprises, the economic situation of the whole enterprise sector cannot be assessed solely based on these statistics.

More detailed data on the development of various industries are published monthly on <u>the home pages</u> of business trend indicators.

### Contents

### Tables

Appendix tables	
Appendix table 1. Year-on-year change of large enterprises, %4	
Figures	
Appendix figures	
Appendix figure 1. Year-on-year change of large enterprises, trend series	
Revisions in these statistics	;

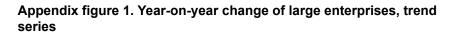
## Appendix tables

#### Appendix table 1. Year-on-year change of large enterprises, %

	Year-on-year change by three-month period, $\%^{1)}$			period, % <sup>1)</sup>	Cumulative year-on-year change, % <sup>1)</sup>	Year-on-year change in the latest month, $\%^{1)}$
	10-12/2014	01-03/2015	04-06/2015	07-09/2015	01-09/2015	09/2015
Large enterprises	-2,0	-2,7	-3,8	-4,3	-3,6	-4,7

1) Year-on-year change compares the value for an examined time period to the value for the corresponding time period twelve months back.

## Appendix figures





Lähde: Statistics Finland

### Revisions in these statistics

The data of the statistics have become revised according to the table below.

Reference period	Year-on-yea	r change,%	Revision, percentage point
	1st release	Latest release (2015-10-30)	
04/2015	-3,2	-3,3	-0,1
05/2014	-6,8	-6,6	0,2
06/2015	-1,8	-1,6	0,2
07/2015	-2,2	-2,1	0,1
08/2015	-5,6	-5,9	-0,3

### Revisions to data on annual changes of large enterprises<sup>1)</sup>

1) The 1st release refers to the time when data for the reference period were released for the first time. The revision describes the difference of annual change percentages between the first and latest release.



Enterprises 2015

#### Inquiries

Aki Niskanen029 551 2657Atte Lintilä029 551 2914Director in charge:Mari Ylä-Jarkko

palvelut.suhdanne@stat.fi www.stat.fi Source: Turnover estimate of large enterprises, Statistics Finland

Communication and Information Services, Statistics Finland tel. +358 29 551 2220 www.stat.fi

Publication orders, Edita Publishing Oy tel. +358 20 450 05 www.editapublishing.fi ISSN 2342-0723 (pdf)