

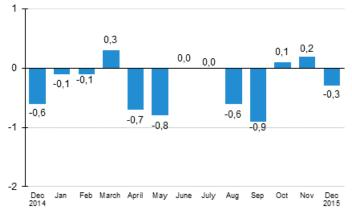
# Turnover estimate of large enterprises

2015, December

### Turnover of large enterprises contracted in December

According to Statistics Finland's preliminary data, the turnover of large enterprises contracted in December 2015. Seasonally adjusted turnover decreased in December by 0.3 per cent from November. In November, the seasonally adjusted turnover of large enterprises was 0.2 per cent and in October 0.1 per cent higher than in the preceding month.

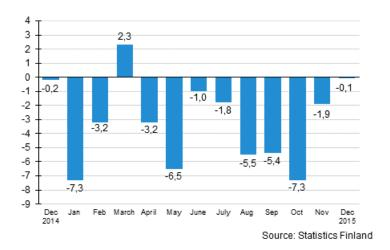
### Seasonally adjusted change in the turnover of large enterprises from the previous month, %



Source: Statistics Finland

The turnover of large enterprises not adjusted for seasonal variation fell by 0.1 per cent in December 2015 compared with December 2014. In total the turnover of large enterprises declined in 2015 by 3.4 per cent.

#### Annual change in the turnover of large enterprises, %



The turnover estimate of large enterprises is based on a sample formed of 2,000 enterprises with the most significant turnover in manufacturing, construction, trade and other service industries. Excluded from the statistics are enterprises engaged in primary production, and bank and insurance activities.

The enterprises described in the statistics make up nearly 70 per cent of the turnover of all enterprises operating in Finland, represent more than one-half of the investments made and employ good 40 per cent of the personnel of all enterprises.

The data can be used for short-term monitoring of development in business activities and the market. The economic situation of the whole enterprise sector cannot be assessed solely based on these statistics, because the economic development of smaller enterprises may differ from large enterprises.

More detailed data on the development of various industries are published monthly on the home pages of business trend indicators.

### Contents

Tables	
Appendix tables	
Appendix table 1. Year-on-year change of large enterprises, %	4
Figures Appendix figures	
Appendix figure 1. Year-on-year change of large enterprises, trend series	5
Revisions in these statistics	6

### Appendix tables

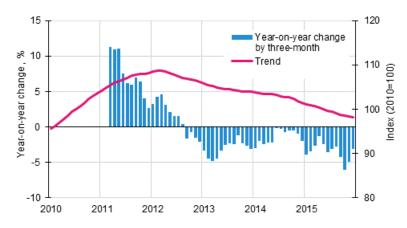
#### Appendix table 1. Year-on-year change of large enterprises, %

	Year-on-year change by three-month period, % <sup>1)</sup>			period, % <sup>1)</sup>	Cumulative year-on-year change, % <sup>1)</sup>	Year-on-year change in the latest month, % <sup>1)</sup>
	01-03/2015	04-06/2015	07-09/2015	10-12/2015	01-12/2015	12/2015
Large enterprises	-2,6	-3,5	-4,3	-3,1	-3,4	-0,1

<sup>1)</sup> Year-on-year change compares the value for an examined time period to the value for the corresponding time period twelve months back.

## Appendix figures

## Appendix figure 1. Year-on-year change of large enterprises, trend series



Source: Statistics Finland

### Revisions in these statistics

The data of the statistics have become revised according to the table below.

### Revisions to data on annual changes of large enterprises 1)

Reference period	Year-on-year	ır change,%	Revision, percentage point
	1st release	Latest release (2016-01-29)	
072015	-2,2	-1,8	0,4
08/2014	-5,6	-5,5	0,1
09/2015	-4,7	-5,4	-0,7
10/2015	-7,4	-7,3	0,1
11/2015	-2,2	-1,9	0,3

<sup>1)</sup> The 1st release refers to the time when data for the reference period were released for the first time. The revision describes the difference of annual change percentages between the first and latest release.



Enterprises 2016

### Inquiries

Aki Niskanen 029 551 2657 Milka Suomalainen 029 551 2912 Director in charge: Mari Ylä-Jarkko

palvelut.suhdanne@stat.fi www.stat.fi

Source: Turnover estimate of large enterprises, Statistics Finland