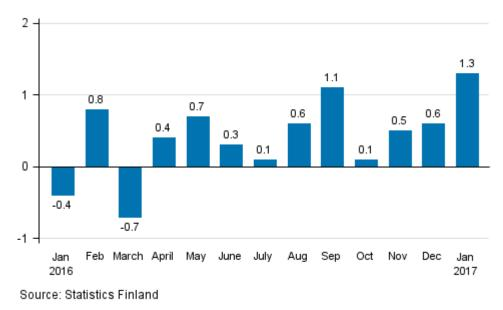


# Turnover estimate of large enterprises

2017, January

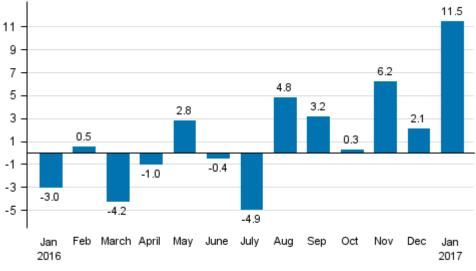
### Turnover of large enterprises grew in January

According to Statistics Finland's preliminary data, seasonally adjusted turnover of large enterprises grew by 1.3 per cent in January 2017 compared with December 2016. In December, seasonally adjusted turnover of large enterprises grew by 0.6 per cent and in November by 0.5 per cent compared to the preceding month.



Seasonally adjusted change in the turnover of large enterprises from the previous month, %

The unadjusted turnover of large enterprises grew by 11.5 per cent in January 2017 from January 2016. The turnover of large enterprises increased by 6.2 per cent in November to January from one year ago.



#### Annual change in the turnover of large enterprises, %

Source: Statistics Finland

The turnover estimate of large enterprises is based on a sample formed of 2,000 enterprises with the most significant turnover in manufacturing, construction, trade and other service industries. Excluded from the statistics are enterprises engaged in primary production, and bank and insurance activities.

The enterprises described in the statistics make up nearly 70 per cent of the turnover of all enterprises operating in Finland, represent more than one-half of the investments made and employ good 40 per cent of the personnel of all enterprises.

The data can be used for short-term monitoring of development in business activities and the market. The economic situation of the whole enterprise sector cannot be assessed solely based on these statistics, because the economic development of smaller enterprises may differ from large enterprises.

More detailed data on the development of various industries are published monthly on <u>the home pages</u> of business trend indicators.

## Contents

### Tables

Appendix tables	
Appendix table 1. Year-on-year change of large enterprises, %4	
Figures	
Appendix figures	
Appendix figure 1. Year-on-year change of large enterprises, trend series	
Revisions in these statistics	;

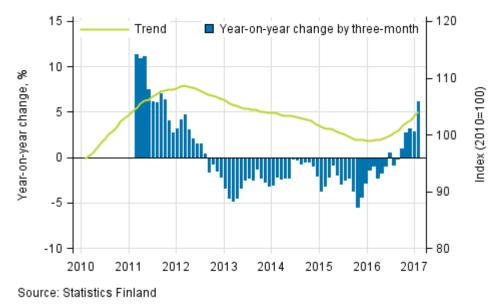
## Appendix tables

#### Appendix table 1. Year-on-year change of large enterprises, %

	Year-on-year change by three-month period, $\%^{1)}$			Year-on-year change in the latest month, $\%^{1)}$	
	02-04/2016	05-07/2016	08-10/2016	11/2016-01/2017	01/2017
Large enterprises	-1.7	-0.8	2.7	6.2	11.5

1) Year-on-year change compares the value for an examined time period to the value for the corresponding time period twelve months back.

## Appendix figures



Appendix figure 1. Year-on-year change of large enterprises, trend series

### Revisions in these statistics

The data of the statistics have become revised according to the table below.

Reference period	Year-on-yea	r change,%	Revision, percentage point
	1st release	Latest release (2017-02-28)	
08/2016	4.5	4.8	0.3
09/2016	2.8	3.2	0.4
10/2016	0.2	0.3	0.1
11/2016	5.8	6.2	0.4
12/2016	0.5	2.1	1.6

### Revisions to data on annual changes of large enterprises<sup>1)</sup>

1) The 1st release refers to the time when data for the reference period were released for the first time. The revision describes the difference of annual change percentages between the first and latest release.



Enterprises 2017

#### Inquiries

Maija Sappinen029 551 3348Milka Suomalainen029 551 2912Director in charge:029 551 2912Mari Ylä-Jarkko029 551 2912

palvelut.suhdanne@stat.fi www.stat.fi Source: Turnover estimate of large enterprises, Statistics Finland

Communication and Information Services, Statistics Finland tel. +358 29 551 2220 www.stat.fi

Publication orders, Edita Publishing Oy tel. +358 20 450 05 www.editapublishing.fi ISSN 2342-0723 (pdf)