

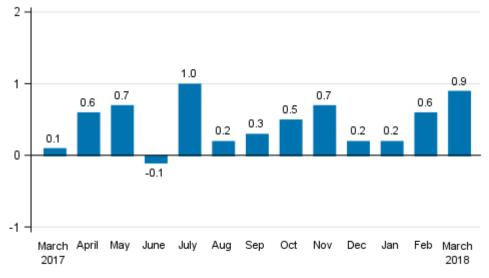
# Turnover estimate of large enterprises

2018, March

### Turnover of large enterprises grew in March

According to Statistics Finland's preliminary data, the seasonally adjusted turnover of large enterprises grew by 0.9 per cent in March 2018 compared with February. In February, seasonally adjusted turnover grew by 0.6 per cent, while in January, turnover was 0.2 per cent higher than in the month before.

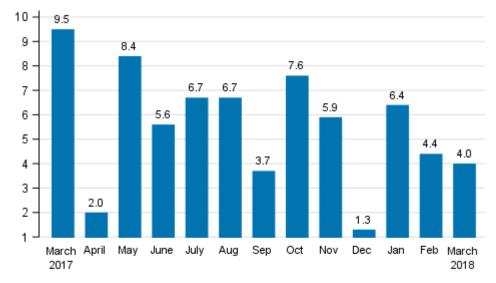
## Seasonally adjusted change in the turnover of large enterprises from the previous month, %



Source: Statistics Finland

The unadjusted turnover of large enterprises grew by 4.0 per cent in March 2018 compared with March 2017. The turnover of large enterprises grew by 4.9 per cent in January to March from one year ago.

#### Annual change in the turnover of large enterprises, %



Source: Statistics Finland

The turnover estimate of large enterprises is based on a sample formed of 2,000 enterprises with the most significant turnover in manufacturing, construction, trade and other service industries. Excluded from the statistics are enterprises engaged in primary production, and bank and insurance activities.

The enterprises described in the statistics make up approximately 70 per cent of the turnover of all enterprises operating in Finland, represent more than one-half of the investments made and employ good 40 per cent of the personnel of all enterprises.

The data can be used for short-term monitoring of development in business activities and the market. The economic situation of the whole enterprise sector cannot be assessed solely based on these statistics, because the economic development of smaller enterprises may differ from large enterprises.

More detailed data on the development of various industries are published monthly on <u>the home pages</u> of business trend indicators.

### Contents

Tables	
Appendix tables	
Appendix table 1. Year-on-year change of large enterprises, %	4
Figures Appendix figures	
Appendix figure 1. Year-on-year change of large enterprises, trend series	5
Revisions in these statistics	6

## Appendix tables

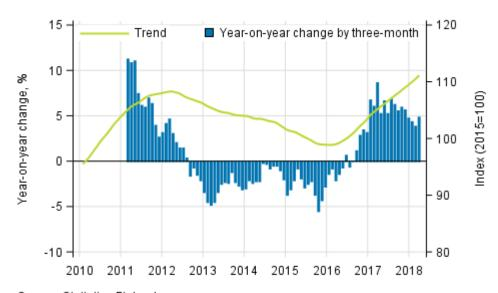
#### Appendix table 1. Year-on-year change of large enterprises, %

	Year-on-year change by three-month period, % <sup>1)</sup>				Year-on-year change in the latest month, % 1)
	04-06/2017	07-09/2017	10-12/2017	01-03/2018	03/2018
Large enterprises	5.3	5.6	4.8	4.9	4.0

<sup>1)</sup> Year-on-year change compares the value for an examined time period to the value for the corresponding time period twelve months back.

## Appendix figures

## Appendix figure 1. Year-on-year change of large enterprises, trend series



Source: Statistics Finland

### Revisions in these statistics

The data of the statistics have become revised according to the table below.

### Revisions to data on annual changes of large enterprises 1)

Reference period	Year-on-yea	ır change,%	Revision, percentage point
	1st release	Latest release (2018-04-30)	
10/2017	7.6	7.6	0.0
11/2017	5.7	5.9	0.2
12/2017	1.6	1.3	-0.3
01/2018	6.4	6.4	0.0
02/2018	4.4	4.4	0.0

<sup>1)</sup> The 1st release refers to the time when data for the reference period were released for the first time. The revision describes the difference of annual change percentages between the first and latest release.



Enterprises 2018

### Inquiries

 Aki Niskanen
 029 551 2657

 Liina Arhosalo
 029 551 3612

Director in charge: Sami Saarikivi

palvelut.suhdanne@stat.fi www.stat.fi

Source: Turnover estimate of large enterprises, Statistics Finland