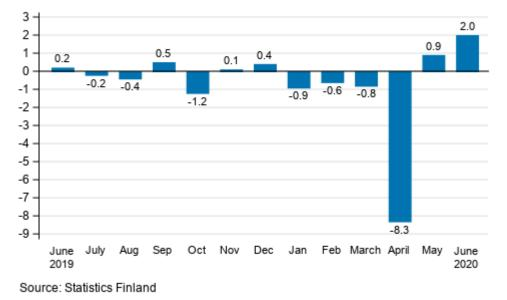


Turnover estimate of large enterprises

2020, June

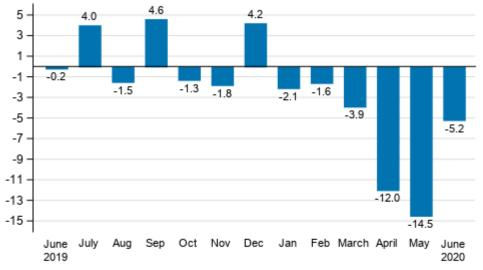
Turnover of large enterprises grew in June from the previous month, but decreased year-on-year

According to Statistics Finland's preliminary data, the seasonally adjusted turnover of large enterprises grew by 2.0 per cent in June 2020 compared with May. In May, seasonally adjusted turnover grew by 0.9 per cent, while in April, turnover was 8.3 per cent lower than in the month before. The exceptional situation caused by coronavirus had an effect on the development of large enterprises.



Seasonally adjusted change in the turnover of large enterprises from the previous month, %

The unadjusted turnover of large enterprises fell by 5.2 per cent in June 2020 compared with June 2019. The turnover of large enterprises decreased by 6.7 per cent in January to June from one year ago.



Annual change in the turnover of large enterprises, %

Source: Statistics Finland

The turnover estimate of large enterprises is based on a sample formed of 2,000 enterprises with the most significant turnover in manufacturing, construction, trade and other service industries. Excluded from the statistics are enterprises engaged in primary production, and bank and insurance activities.

The enterprises described in the statistics make up approximately 70 per cent of the turnover of all enterprises operating in Finland, represent more than one-half of the investments made and employ good 40 per cent of the personnel of all enterprises.

The data can be used for short-term monitoring of development in business activities and the market. The economic situation of the whole enterprise sector cannot be assessed solely based on these statistics, because the economic development of smaller enterprises may differ from large enterprises.

More detailed data on the development of various industries are published monthly on <u>the home pages</u> of business trend indicators.

Contents

Tables

Appendix tables	
Appendix table 1. Year-on-year change of large enterprises, %4	
Figures	
Appendix figures	
Appendix figure 1. Year-on-year change of large enterprises, trend series	
Revisions in these statistics	;

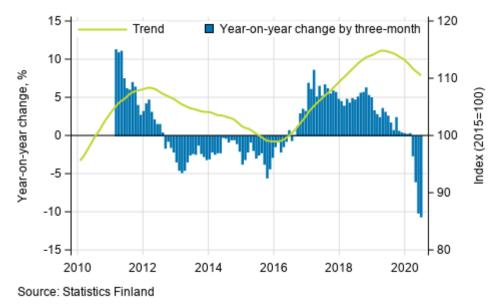
Appendix tables

Appendix table 1. Year-on-year change of large enterprises, %

	Year-on-year change by three-month period, $\%^{1)}$				Cumulative year-on-year change, % ¹⁾	Year-on-year change in the latest month, $\%^{1)}$
	07-09/2019	10-12/2019	01-03/2020	04-06/2020	01-06/2020	06/2020
Large enterprises	2.4	0.3	-2.6	-10.6	-6.7	-5.2

1) Year-on-year change compares the value for an examined time period to the value for the corresponding time period twelve months back.

Appendix figures



Appendix figure 1. Year-on-year change of large enterprises, trend series

Revisions in these statistics

The data of the statistics have become revised according to the table below.

Reference period	Year-on-yea	ir change,%	Revision, percentage point
	1st release	Latest release (2020-07-31)	
01/2020	-2.7	-2.1	0.6
02/2020	-1.4	-1.6	-0.2
03/2020	-3.6	-3.9	-0.3
04/2020	-11.2	-12.0	-0.8
05/2020	-14.6	-14.5	0.1

Revisions to data on annual changes of large enterprises¹⁾

1) The 1st release refers to the time when data for the reference period were released for the first time. The revision describes the difference of annual change percentages between the first and latest release.



Enterprises 2020

Inquiries

Lauri Pullinen 029 551 3043 Director in charge: Mari Ylä-Jarkko

palvelut.suhdanne@stat.fi www.stat.fi Source: Turnover estimate of large enterprises, Statistics Finland

Communication and Information Services, Statistics Finland tel. +358 29 551 2220 www.stat.fi

Publication orders, Edita Publishing Oy tel. +358 20 450 05 www.editapublishing.fi ISSN 2342-0723 (pdf)